
# Scoring Practices and Consequences





## **GUIDELINES FOR ERASMUS+ NAS**

Section Title Page: it can be useful to have a space to breathe between the different sections (and sub-sections) of the training.



Think about scoring on a colour scale

# **Score Barometer**

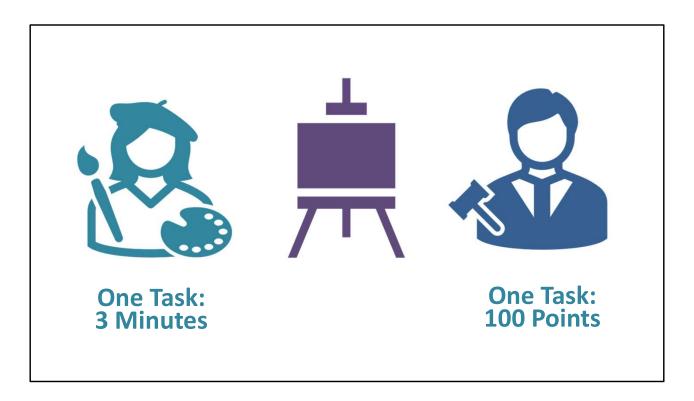
## **GUIDELINES FOR ERASMUS+ NAS**

This scoring barometer shows the difference between Work Packages that are rated EXCELLENT or GOOD (Green: 70-100 points), BELOW EXPECTATION or INADEQUATE (Orange: 40-69 points) and WEAK (Red: below 40 points). It is important that groups of assessors have access to this barometer, either in digital or printed form, to support their discussions.



A short but fun scoring exercise is held at the start of discussions on scoring, to highlight differences between individual assessors and scoring practices. This short scoring exercise is optional, but all remaining slides and financial scenarios are important to include in all KA220 assessor training events.

For the short scoring exercise, six volunteers are required.



For the short scoring exercise, when you have your six volunteers, it is important to outline the task, which begins by confirming that:

[a] there are 3 ARTISTS who have a single 'artistic task' to complete in just 3 minutes. [b] there are 3 JUDGES who have a single scoring task to complete, scoring what they see out of 100 points in total.

In preparation for this exercise, you will need 3 flipcharts and sets of coloured flipchart markers (including green in all cases) so that the artists have a place to do their work.



Your task is to draw a FROG using the tools that you have in front of you. You have THREE MINUTES to complete your artwork.



Your work will be judged for technical ability, use of colour; creativity and emotional value.

## **GUIDELINES FOR ERASMUS+ NAS**

For the short scoring exercise, you should provide additional guidance for the 3 ARTISTS, according to the on-screen instructions. In all cases, technical ability, use of colour, creativity and emotional value are terms that are purposely vague and open to different interpretations by the 3 JUDGES.

# **Instructions for Judges**

Your task is to individually score the three artworks, as per the table below:

	O	
N	V	

Assessment Criteria	Assessment Scores
Technical Ability	out of 25
Use of Colour	out of 25
Creativity	out of 25
Emotional Value	out of 25
TOTAL SCORE	out of 100





#### **GUIDELINES FOR ERASMUS+ NAS**

For the short scoring exercise, you should provide additional guidance for the 3 JUDGES, according to the on-screen instructions. In all cases, technical ability, use of colour, creativity and emotional value are terms that are purposely vague and open to different interpretations by these JUDGES. To keep things exciting, you could also add a fixed time for the judges to do their work (for example, 3 minutes). In all cases, judges should be encouraged to visit and inspect the work of the artists.



This slide serves as a useful reminder that assessors are not a single concept but humans with different professional lives and experiences that can influence their assessment perspectives. It also underlines the importance of having clear guidance on what we need to assess, and what exactly this comprises or should cover.

# Lump Sum Handbook: KA220 FR Assessment



Each work package is evaluated separately on the basis of the [listed] criteria and receives a separate score.

Overall project score is the weighted average of the scores for each WP.

For each WP, the percentage of the budget to be paid is calculated separately, based on WP scores and WP budget shares.

Project Management WP is not scored [2023]

#### **GUIDELINES FOR ERASMUS+ NAS**

Quick overview of what is written in the (different) Erasmus+ Lump Sum Handbooks relating to KA220 final report assessment and scoring.

# Lump Sum Handbook: KA220 FR Assessment

Work Package	Budget Share	Tasks and Deliverables	Final Report Assessment: Activities, Outputs, Results, Indicators, Evidence	Assessment Score
WP2	25%	2.1 2.2	Lorem ipsum dolor sit amet, consectetur adipiscing elit	50
WP3	25%	3.1 3.2	Lorem ipsum dolor sit amet, consectetur adipiscing elit	80
WP4	30%	4.1 4.2	Lorem ipsum dolor sit amet, consectetur adipiscing elit	70
			TOTAL SCORE:	67

#### **GUIDELINES FOR ERASMUS+ NAS**

An example of the how WEIGHTED AVERAGES are used in calculating the overall score: this is calculated as the score for each work package multiplied by the budget share (%) for that work package and then divided by the total budget share (%) of non-management related work packages... which is then rounded, in this instance, to 67.

# Lump Sum Handbook: KA220 FR Assessment



If overall project score is 70+ but score of one or more WPs is <70 then a grant reduction shall be applied only to those WPs with a low score.

Grant reductions cannot be cumulative:

- if project score is 70+ then reductions are only applied at level of individual WPs;
- if project score is <70 then reductions are only applied at level of overall project budget.

Exception is where a WHOLE activity is not delivered. In this case, deduct task first then apply reduction. This is not expected to be a regular occurrence and will form part of budget comments to NA: do not punish twice (i.e. budget reduction for non-delivered task plus reduced WP score)

#### **GUIDELINES FOR ERASMUS+ NAS**

Quick overview of what is written in the (different) Erasmus+ Lump Sum Handbooks relating to KA220 final report assessment, and the consequences of scoring above or below 70 points.

not been delivered, with no valid explanation as to why this happened or what other activities took place instead, experts should recommend to the NA that all associated costs are deducted in full. Of course, this can only happen where an activity has been costed separately in the work programme. Where an activity is not costed separately, any reduction in the range and extent of activities should be reflected in individual work package scores.

# **KA220 Assessment Scores and Consequences**

At the PROPOSAL stage and FINAL REPORT (FR) stage, assessments are scored out of 100.

During FR assessment, there are financial consequences for KA220 projects scoring <u>less than 70 points</u> overall.

Differences exist in low-score categories depending on which version of the Lump Sum Handbook you read.

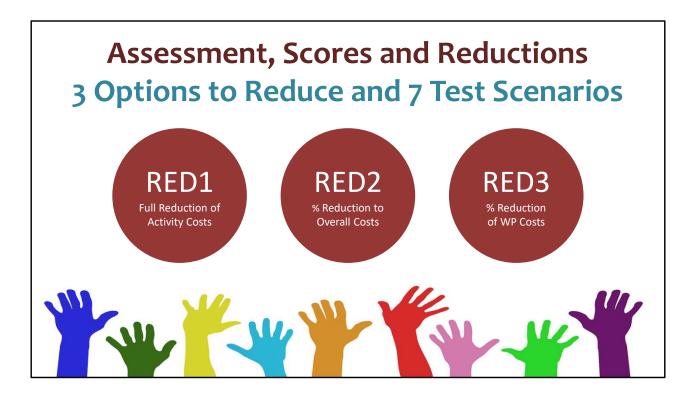
	NOT DELIVERED	WEAK	INADEQUATE	BELOW EXPECTATION	GOOD OR EXCELLENT
Scoring Categories and Definitions	Planned activities and/or outputs not delivered.	Few activities or outputs delivered and general lack of quality overall.	Activities partially delivered; lack of expected quality.	Activities not fully delivered or not consistent with initial planning; no convincing rationale for change.	Activities rated good to excellent with results worthy of wider promotion
Scoring Range	0-9 points	10-39 points	40-54 points	55-69 points	70-100 points
Consequence	0% Grant Paid	30% Grant Paid	60% Grant Paid	90% Grant Paid	100% Grant Paid

# **GUIDELINES FOR ERASMUS+ NAS**

Moving beyond the scoring barometer (which was a useful tool for content-based and achievement-based discussions), it is important to clearly define the five scoring bands for NOT DELIVERED (0-9 points), WEAK (10-39 points), INADEQUATE (40-54 points), BELOW EXPECTATION (55-69 points) and GOOD OR EXCELLENT (70-100 points), building on the information presented in the (various) Lump Sum Handbooks.

As well as introducing the five scoring bands, it is important to underline the consequences of scoring below

70 and to promote the idea that "70 is the new baseline" for projects that have delivered all that was planned. In all cases, it should be underlined that a score below 70 should be used EXCEPTIONALLY and only in cases where activities are not delivered in full, or to the anticipated quality or extent, and where there is no convincing rationale for change or deviation.



In this slide, we introduce the three categories of reduction (RED1 / RED2 / RED3) before reflecting on a series of 7 budgetary scenarios that might emerge during final report assessment.

RED1: full reduction of activity costs is recommended by the assessor - under comments to the NA - reflecting a scenario where a WHOLE ACTIVITY, that is separately listed and costed within a single WP, has not been delivered.

RED2: % reduction will be applied on the basis of the score that is given to a single work package.

RED3: % reduction will be applied on the basis of the overall score that is calculated by the online assessment tool.

In all cases, and to avoid double punishment, if a RED3 % reduction is applied at overall project level, RED2 % reductions are not additionally applied at WP level. However, there can be overlap between RED1 (activity reductions are always applied first) and either RED2 or RED3 (% reductions are always applied second).

WORK PACKAGE	WP COST	BUDGET SHARE	TASKS	WP SCORES	FINAL SCOR	
WP1	49,000	19.60%	Project Management			
			Co-creation of Curriculum and Programme Outline			
WP2	70,000	31,20%	Development of Digital Learning Programme for Adult Educators	00		
WP2	78,000	31.20%	Development of Digital Learning Templates and Resources	80		
			Transnational Partner Meeting 1			
			User Testing and Validation 1: Training of Trainers			
WP3	42,000	16.80%	User Testing and Validation 2: Rollout and Learner Engagement	90		
			Transnational Partner Meeting 2		83	
			Digital Platform Development			
WP4	37,000	14.80%	Digital Badging Options and Criteria	O.E.		
WP4	37,000	Digital Pact Creation and Operationalisation of Badges and Pact	Digital Pact Creation and Operationalisation of Badges and Pact	14.80% Digital Pact Creation and Operationalisation of Badges and Pact	85	
			Transnational Partner Meeting 3			
			Intra-project Communication Strategy and Steps			
WP5	44,000	17.60%	Post-project Dissemination and Sustainability Strategy and Steps	80		
•			Multiplier Workshops			

In this slide, we present Scenario 1 and ask participants to comment on which reductions would apply in this case.

WORK PACKAGE	WP COST	BUDGET SHARE	TASKS	WP SCORES	FINAL SCOR	
WP1	49,000	19.60%	Project Management			
			Co-creation of Curriculum and Programme Outline			
WP2	70.000	31.20%	Development of Digital Learning Programme for Adult Educators	90		
WP2	78,000	31.20%	Development of Digital Learning Templates and Resources	80		
			Transnational Partner Meeting 1			
			User Testing and Validation 1: Training of Trainers			
WP3	42,000	42,000	16.80%	User Testing and Validation 2: Rollout and Learner Engagement	90	
			Transnational Partner Meeting 2		83	
			Digital Platform Development			
WP4	37.000	14.80%	Digital Badging Options and Criteria	85		
****	37,000	14.00%	Digital Pact Creation and Operationalisation of Badges and Pact	83		
			Transnational Partner Meeting 3			
			Intra-project Communication Strategy and Steps			
WP5	44,000	17.60%	Post-project Dissemination and Sustainability Strategy and Steps	80		
			Multiplier Workshops			
LUMP SUM	250,000	100.00%	NO REDUCTIONS APPLIED	FINAL SUM	250,000	

In this slide, we present the results for Scenario 1, where it is confirmed that NO REDUCTIONS will apply. All scores are over 70 and no WHOLE ACTIVITY is highlighted as not being delivered.

WORK PACKAGE	WP COST	BUDGET SHARE	TASKS	WP SCORES	FINAL SCO	
WP1	49,000	19.60%	Project Management			
			Co-creation of Curriculum and Programme Outline			
			Development of Digital Learning Programme for Adult Educators	C7		
WP2	78,000	31.20%	Development of Digital Learning Templates and Resources	67		
			Transnational Partner Meeting 1			
			User Testing and Validation 1: Training of Trainers			
WP3	42,000		User Testing and Validation 2: Rollout and Learner Engagement	68		
			Transnational Partner Meeting 2		68	
			Digital Platform Development			
WP4	27.000	14.80%		Digital Badging Options and Criteria	60	
WP4	37,000		Digital Pact Creation and Operationalisation of Badges and Pact	69		
			Transnational Partner Meeting 3			
			Intra-project Communication Strategy and Steps			
WP5	44,000	17.60%	Post-project Dissemination and Sustainability Strategy and Steps	70		
			Multiplier Workshops			
LUMP SUM	250,000	100.00%	Multiplier Workshops			

In this slide, we present Scenario 2 and ask participants to comment on which reductions would apply in this case.

WORK PACKAGE	WP COST	BUDGET SHARE	TASKS	WP SCORES	FINAL SCOP
WP1	49,000	19.60%	Project Management		
			Co-creation of Curriculum and Programme Outline		
			Development of Digital Learning Programme for Adult Educators	<b>67</b>	
WP2	78,000	31.20%	Development of Digital Learning Templates and Resources	67	
			Transnational Partner Meeting 1		
		16.80%	User Testing and Validation 1: Training of Trainers	68	
WP3	42,000		User Testing and Validation 2: Rollout and Learner Engagement		
			Transnational Partner Meeting 2		68
			Digital Platform Development		
WP4	37,000	14.80%	Digital Badging Options and Criteria	60	
WP4	37,000	14.80%	Digital Pact Creation and Operationalisation of Badges and Pact	69	
			Transnational Partner Meeting 3		
			Intra-project Communication Strategy and Steps		
WP5	44,000	17.60%	Post-project Dissemination and Sustainability Strategy and Steps	70	
			Multiplier Workshops		
LUMP SUM	250,000	100.00%	RED2 ONLY: OVERALL REDUCTION OF 10%	FINAL SUM	225,000

In this slide, we present the results for Scenario 2, where it is confirmed that RED2 reductions will apply: an overall score of 68 means that a 10% reduction is applied to the original lump sum (reduction of €25,000 which represents 10% of €250,000).

Note: whilst WP2, WP3 and WP4 are all scored below 70, RED3 reductions are not applied at WP level, due to RED2 reductions having already being applied at project level.

WORK PACKAGE	WP COST	BUDGET SHARE	TASKS	WP SCORES	FINAL		
WP1	49,000	19.60%	Project Management				
			Co-creation of Curriculum and Programme Outline				
	70.000	24 200/	Development of Digital Learning Programme for Adult Educators	CO			
WP2	78,000	31.20%	Development of Digital Learning Templates and Resources	60			
			Transnational Partner Meeting 1				
	42,000				User Testing and Validation 1: Training of Trainers		
WP3			User Testing and Validation 2: Rollout and Learner Engagement	95			
			Transnational Partner Meeting 2				
			Digital Platform Development				
WP4	37.000	14.80%	Digital Badging Options and Criteria	100			
WF4	37,000	14.80%	Digital Pact Creation and Operationalisation of Badges and Pact	100			
			Transnational Partner Meeting 3				
			Intra-project Communication Strategy and Steps				
WP5	44,000	17.60%	Post-project Dissemination and Sustainability Strategy and Steps	95			
			Multiplier Workshops				

In this slide, we present Scenario 3 and ask participants to comment on which reductions would apply in this case.

WORK PACKAGE	WP COST	BUDGET SHARE	TASKS	WP SCORES	FINAL SCO	
WP1	49,000	19.60%	Project Management			
			Co-creation of Curriculum and Programme Outline			
			Development of Digital Learning Programme for Adult Educators	60		
WP2	78,000	31.20%	Development of Digital Learning Templates and Resources	60		
			Transnational Partner Meeting 1			
			User Testing and Validation 1: Training of Trainers			
WP3	42,000	16.80%	User Testing and Validation 2: Rollout and Learner Engagement	95		
			Transnational Partner Meeting 2		82	
			Digital Platform Development			
WP4			14.80%	Digital Badging Options and Criteria	100	
WP4	37,000	14.80%	Digital Pact Creation and Operationalisation of Badges and Pact	100		
			Transnational Partner Meeting 3			
			Intra-project Communication Strategy and Steps			
WP5	44,000	17.60%	Post-project Dissemination and Sustainability Strategy and Steps	95		
			Multiplier Workshops			
LUMP SUM	250,000	100.00%	RED3 ONLY: REDUCTION OF 10% TO WP2	FINAL SUM	242,200	

In this slide, we present the results for Scenario 3, where it is confirmed that RED3 reductions will apply: a score of 60 in WP2 means that a 10% reduction is applied to the overall value of this work package (reduction of €7,800 which represents 10% of €78,000).

WP1 49,000 19.60% Project Management  Co-creation of Curriculum and Programme Outline Development of Digital Learning Programme for Adult Educators Development of Digital Learning Templates and Resources Transnational Partner Meeting 1 User Testing and Validation 1: Training of Trainers User Testing and Validation 2: Rollout and Learner Engagement Transnational Partner Meeting 2: Originally Costed at €7,500	70	
WP2 78,000 31.20%  Development of Digital Learning Programme for Adult Educators  Development of Digital Learning Templates and Resources  Transnational Partner Meeting 1  User Testing and Validation 1: Training of Trainers  User Testing and Validation 2: Rollout and Learner Engagement	70	
WP2 78,000 31.20%  Development of Digital Learning Templates and Resources  Transnational Partner Meeting 1  User Testing and Validation 1: Training of Trainers  User Testing and Validation 2: Rollout and Learner Engagement	70	
Development of Digital Learning Templates and Resources  Transnational Partner Meeting 1  User Testing and Validation 1: Training of Trainers  WP3 42,000 16.80% User Testing and Validation 2: Rollout and Learner Engagement	70	
User Testing and Validation 1: Training of Trainers  WP3 42,000 16.80% User Testing and Validation 2: Rollout and Learner Engagement		
WP3 42,000 16.80% User Testing and Validation 2: Rollout and Learner Engagement		
	95	
Transnational Partner Meeting 2: Originally Costed at €7,500		
		86
Digital Platform Development		
Digital Badging Options and Criteria WP4 37,000 14.80%	100	
Digital Pact Creation and Operationalisation of Badges and Pact	100	
Transnational Partner Meeting 3		
Intra-project Communication Strategy and Steps		
WP5 44,000 17.60% Post-project Dissemination and Sustainability Strategy and Steps	95	
Multiplier Workshops		

In this slide, we present Scenario 4 and ask participants to comment on which reductions would apply in this case. It is important to highlight at this point that the entry highlighted in red reflects the fact that this WHOLE ACTIVITY was not delivered.

WORK PACKAGE	WP COST	BUDGET SHARE	TASKS	WP SCORES	FINAL SCO	
WP1	49,000	19.60%	Project Management			
			Co-creation of Curriculum and Programme Outline			
			Development of Digital Learning Programme for Adult Educators	70		
WP2	78,000	31.20%	Development of Digital Learning Templates and Resources	70		
			Transnational Partner Meeting 1			
				User Testing and Validation 1: Training of Trainers		
WP3	42,000	42,000 16.80%	Jser Testing and Validation 2: Rollout and Learner Engagement	95		
			Transnational Partner Meeting 2: Originally Costed at €7,500		86	
			Digital Platform Development			
WP4	27.000	11.000/	44.000/	Digital Badging Options and Criteria	100	
WP4	37,000	14.80%	Digital Pact Creation and Operationalisation of Badges and Pact	100		
			Transnational Partner Meeting 3			
			Intra-project Communication Strategy and Steps			
WP5	44,000	17.60%	Post-project Dissemination and Sustainability Strategy and Steps	95		
			Multiplier Workshops			
LUMP SUM	250,000	100.00%	RED1 ONLY: ACTIVITY-BASED REDUCTION	FINAL SUM	242,500	

In this slide, we present the results for Scenario 4, where it is confirmed that RED1 reductions will apply, reflecting the fact that this WHOLE ACTIVITY was not delivered (reduction of €7,500). No additional percentage-based reductions are applied in this case.

In this slide, we present Scenario 5 and ask participants to comment on which reductions would apply in this case. It is important to highlight at this point that the entry highlighted in red reflects the fact that this WHOLE ACTIVITY was not delivered.

WORK PACKAGE	WP COST	BUDGET SHARE	TASKS	WP SCORES	FINAL SCOP
WP1	49,000	19.60%	Project Management		
	78,000	31.20%	Co-creation of Curriculum and Programme Outline	60	82
			Development of Digital Learning Programme for Adult Educators		
WP2			Development of Digital Learning Templates and Resources		
			Transnational Partner Meeting 1		
WP3	42,000	16.80%	User Testing and Validation 1: Training of Trainers	95	
			User Testing and Validation 2: Rollout and Learner Engagement		
			Transnational Partner Meeting 2: Originally Costed at €7,500		
WP4	37,000	14.80%	Digital Platform Development	100	
			Digital Badging Options and Criteria		
			Digital Pact Creation and Operationalisation of Badges and Pact		
			Transnational Partner Meeting 3		
WP5	44,000	17.60%	Intra-project Communication Strategy and Steps	95	
			Post-project Dissemination and Sustainability Strategy and Steps		
			Multiplier Workshops		
LUMP SUM	250,000	100.00%	RED1 AND RED3: MULTIPLE REDUCTIONS	FINAL SUM	234,700

In this slide, we present the results for Scenario 5, where it is confirmed that MULTIPLE REDUCTIONS will apply.

Firstly, RED1 reductions are applied, reflecting the fact that a WHOLE ACTIVITY was not delivered (reduction of €7,500).

Secondly, RED3 reductions are applied: a score of 60 in WP2 requires a 10% reduction to the overall value of this work package (additional reduction of €7,800 which represents 10% of the original WP value of €78,000).

WORK PACKAGE	WP COST	BUDGET SHARE	TASKS	WP SCORES	FINAL S
WP1	49,000	19.60%	Project Management		
	78,000	31.20%	Co-creation of Curriculum and Programme Outline	67	68
14/02			Development of Digital Learning Programme for Adult Educators		
WP2			Development of Digital Learning Templates and Resources		
			Transnational Partner Meeting 1		
	42,000	16.80%	User Testing and Validation 1: Training of Trainers	68	
WP3			User Testing and Validation 2: Rollout and Learner Engagement		
			Transnational Partner Meeting 2: Originally Costed at €7,500		
	37,000	14.80%	Digital Platform Development	69	
WP4			Digital Badging Options and Criteria		
WP4			Digital Pact Creation and Operationalisation of Badges and Pact		
			Transnational Partner Meeting 3		
	44,000	17.60%	Intra-project Communication Strategy and Steps	70	
WP5			Post-project Dissemination and Sustainability Strategy and Steps		
			Multiplier Workshops		
LUMP SUM	250,000	100.00%	wurtpiler wurksnups		

In this slide, we present Scenario 6 and ask participants to comment on which reductions would apply in this case. It is important to highlight at this point that the entry highlighted in red reflects the fact that this WHOLE ACTIVITY was not delivered.

FINAL SCOR	WP SCORES	TASKS	BUDGET SHARE	WP COST	WORK PACKAGE
		Project Management	19.60%	49,000	WP1
68	67	Co-creation of Curriculum and Programme Outline	31.20%	78,000	
		Development of Digital Learning Programme for Adult Educators			
		Development of Digital Learning Templates and Resources			WP2
		Transnational Partner Meeting 1			
	68	User Testing and Validation 1: Training of Trainers	16.80%	42,000	
		User Testing and Validation 2: Rollout and Learner Engagement			WP3
		Transnational Partner Meeting 2: Originally Costed at €7,500			
	69	Digital Platform Development	14.80%	37,000	WP4
		Digital Badging Options and Criteria			
		Digital Pact Creation and Operationalisation of Badges and Pact			
		Transnational Partner Meeting 3			
	70	Intra-project Communication Strategy and Steps	17.60%	44,000	
		Post-project Dissemination and Sustainability Strategy and Steps			WP5
		Multiplier Workshops			
218,250	FINAL SUM	RED1 AND RED2: MULTIPLE REDUCTIONS	100.00%	250,000	LUMP SUM

In this slide, we present the results for Scenario 6, where it is confirmed that MULTIPLE REDUCTIONS will apply.

Firstly, RED1 reductions are applied, reflecting the fact that a WHOLE ACTIVITY was not delivered (reduction of €7,500).

Secondly, RED2 reductions are applied: an overall score of 68 means that a 10% reduction is applied to the original lump sum (additional reduction of €24,250 which represents 10% of the remaining value of €242,500 once RED1 reductions have been applied).

Note: whilst WP2, WP3 and WP4 are all scored below 70, RED3 reductions are not applied (at WP level) due to RED2 reductions having already being applied (at project level).

WP1			TASKS	WP SCORES	FINAL SCO
	49,000	19.60%	Project Management		
•	78,000	31.20%	Co-creation of Curriculum and Programme Outline	61	69
			Development of Digital Learning Programme for Adult Educators		
WP2			Development of Digital Learning Templates and Resources		
			Transnational Partner Meeting 1		
		16.80%	User Testing and Validation 1: Training of Trainers	54	
WP3	42,000		User Testing and Validation 2: Rollout and Learner Engagement		
			Transnational Partner Meeting 2		
	37,000	14.80%	Digital Platform Development	80	
WP4			Digital Badging Options and Criteria		
VVP4			Digital Pact Creation and Operationalisation of Badges and Pact		
<b>\</b>			Transnational Partner Meeting 3		
\	44,000	17.60%	Intra-project Communication Strategy and Steps	90	
WP5			Post-project Dissemination and Sustainability Strategy and Steps		
			Multiplier Workshops		

In this slide, we present Scenario 7 and ask participants to comment on which reductions would apply in this case.

WORK PACKAGE	WP COST	BUDGET SHARE	TACKS	WP SCORES	FINAL SCOR
WP1	49,000	19.60%	Project Management	WP SCORES	FINAL SCOR
	78,000	31.20%	Co-creation of Curriculum and Programme Outline	61	69
			Development of Digital Learning Programme for Adult Educators		
WP2			Development of Digital Learning Templates and Resources		
			Transnational Partner Meeting 1		
	42,000	16.80%	User Testing and Validation 1: Training of Trainers	54	
WP3			User Testing and Validation 2: Rollout and Learner Engagement		
			Transnational Partner Meeting 2		
WP4	37.000	14.80%	Digital Platform Development	80	
			Digital Badging Options and Criteria		
	37,000	14.60%	Digital Pact Creation and Operationalisation of Badges and Pact		
			Transnational Partner Meeting 3		
	44,000	17.60%	Intra-project Communication Strategy and Steps	90	
WP5			Post-project Dissemination and Sustainability Strategy and Steps		
			Multiplier Workshops		
LUMP SUM	250,000	100.00%	RED2 ONLY: OVERALL 10% REDUCTION = PUNISH ONCE	FINAL SUM	225,000

In this slide, we present the results for Scenario 7, where it is confirmed that RED2 reductions will apply: an overall score of 68 means that a 10% reduction is applied to the original lump sum (reduction of €25,000 which represents 10% of €250,000).

Note: whilst WP2 and WP3 are scored below 70, RED3 reductions are not applied at WP level, due to RED2 reductions having already being applied at project level.

# Why Does It Matter?

- assessors review the final report [now in pairs] and make important scoring decisions
- assessors need to make sure that they do not to punish the same thing twice: a zero-return for an activity does not need to impact the WP score.
- NA-COM need to effectively manage public funds but maintain Erasmus+ programme reputation: unmanageable risks might become a deterrent for applicants, especially in smaller organisations.




#### **GUIDELINES FOR ERASMUS+ NAS**

Final slide in this session, which provides an opportunity to highlight the importance of quality assessment at the final report stage, confirming this as an essential factor which helps to determine the value of the final lump sum.

This also provides an opportunity to highlight to assessors that the non-delivery of a whole activity might not be significant and might there not be important or significant when applying the WP score. In such cases, work package scoring should consider the overall extent and quality of work package delivery, and the significance of any changes, whilst taking into account the explanations provided by the beneficiary in their final report

Finally, it is important to underline the need to balance effective financial management (as per the mandate of the European Commission and the network of NAs) whilst ensuring that the Erasmus+ programme is open, transparent and not presenting financial risks that might become a deterrent for smaller organisations to participate in these types of projects.



This final slide can be useful to remind assessors of the availability of dedicated briefing sheets for individuals delivering final report assessments for KA220 projects (2022 onwards).